

# Supplier Compliance Container (B-10) Label (4" x 6") Specification Sheet

For additional detail, refer to AIAG B-10 Guidelines—June 2004.

For Code 128, refer to Page 3 of this document.

#### **Ship From**

Block Title = **FROM**:

 $\underline{Data} = \textbf{Supplier's ship from address and H-D} \\ \textbf{assigned supplier ID}$ 

Maximum Length = 4 lines of text, (10 or 8 Points or 6 or 7 LPB). Width of block no larger than 1.75 inches.

#### Ship To /Dock/Internal Delivery Location

Block Title = **TO**:

 $\underline{Data} = \mathbf{The} \ \mathbf{H-D} \ \mathbf{address} \ \mathbf{receiving} \ \mathbf{container}.$ 

<u>Maximum Length</u> = Address: 3 lines of text, (12 Points or 5 LBP). Line length no longer than 2 inches. DOCK and DEL LOC titles 12 Points and data values <sup>1</sup>/<sub>4</sub> inch tall. DEL LOC data can be up to 12 characters long. Line can extend beyond 2 inches.

#### **Part Number**

Block Title = PART NO. (P)

 $\underline{Data} = \mathbf{H-D}$  assigned part number

**Symbology** = **Code 128**, see **Page 3 for details** 

Data Identifier (DI) =  $\mathbf{P}$ 

Maximum Length = 19: Max Data Chars = 18
DI Chars = 1

#### **Quantity**

Block Title = QUANTITY (Q)

 $\underline{Data} =$ The amount of parts being shipped.

Symbology = Code 128, see Page 3 for details

Data Identifier (DI) =  $\mathbf{Q}$ 

Maximum Length = 6: Max Data Chars = 5
DI Chars = 1

FROM:
ABC COMPANY
123 NUMBER 1ANE
ALPHABET, YZ 90785-4321
SUPPLIER # A0000

PART NO:
91654-01

PART DESC:
RT RISER

0000 PURCHASE ORDER # R000009876

PACKING UST#: 12345678

#### Part Revision / Description

Titles = **REV. LEVEL** and **PART DESC:** 

Maximum Length for Titles: 1 line of text same size as block titles

 $\underline{Data}$  = The part's revision level and description

 $\frac{\text{Maximum Length}}{3 \text{ LPB}} = 3 \text{ lines of text (16 Points or } 3 \text{ LPB})$ 

#### **Purchase Order Number**

Block Title = PURCHASE ORDER # (K)

Data =  $\mathbf{H}$ - $\mathbf{D}$  purchase order number

**Symbology** = **Code 128**, see **Page 3 for details** 

 $\underline{\text{Data Identifier (DI)}} = \mathbf{K}$ 

<u>Maximum Length</u> = 16: Max Data Chars = 15 DI Chars = 1

#### Serial Number

Block Title = **SERIAL NO. (3S)** 

<u>Data</u> = Supplier generated serial number for container.

Symbology = Code 128, see Page 3 for details

Data Identifier (DI) = 3S

Maximum Length = 10: Max Data Chars = 8; DI Chars = 2

#### **Packing List Number**

Block Title = **PACKING LIST** # (11K)

<u>Data</u> = Supplier generated packing list number, which may be the same as ASN number (if not, must be pack list number)

**Symbology** = Code 128, see Page 3 for details

Data Identifier (DI) = 11K

Maximum Length = 11: Max Data Chars = 8; DI Chars = 3

#### Customer Name:

Harley-Davidson Motor Company

<u>Label Purpose/Use:</u> CONTAINER LABEL: To be used on a single container holding identical part numbers.

NOTE: Actual size is 4" x 6". Any dimensions that are not otherwise specified on this page SHALL be in compliance with AIAG B-10 Guidelines, June 2004 (www.aiag.org).

Harley-Davidson Contacts:

Jaison Battle, Director of EDI – (414) 343-7584

Kelly Barbara, Corporate EDI Coordinator – (717) 852-6526

Issue Date: May 8, 2003

Release: 3 – April 2007

Specification ID Number: Container (B-10) Label Page 1 of 9



# Supplier Compliance Master (B-10) Label (4" x 6") Specification Sheet

For additional detail, refer to AIAG B-10 Guidelines—June 2004. For Code 128 specifications, refer to Page 3 of this document.

**Ship From** 

Block Title = **FROM**:

**Data** = Supplier's ship from address and H-D assigned supplier ID

ABC COMPANY

123 NUMBER LANE

ALPHABET, YZ 90785-4321

SUPPLIER# A0000

▶PARINO. 91654-01

Maximum Length = 4 lines of text, (10 or 8Points or 6 or 7 LPB). Width of block no longer than 1.75 inches.

Ship To /Dock/Internal Delivery Location

Block Title = TO:

DEL LOC: XL 122222222

Data = The H-D address receiving container.

REV. LEVEL

PART DESC:

Maximum Length = Address: 4 lines of text, (12 Points or 5 LBP). DOC and DEL LOC titles and data values 12 Points. DEL LOC data can be up to 12 characters long. Width of block no longer than 2.25 inches.

MASTER.

Master Label

Data = Master Label

Maximum Length = 2 lines of text (32 Points or 2 LPB)

#### **Part Number**

Block Title = PART NO. (P)

Data = **H-D** assigned part number

Symbology = Code 128, see Page 3 for details

Data Identifier (DI) =  $\mathbf{P}$ 

Maximum Length = 19: Max Data Chars = 18

DI Chars = 1

## Part Revision / Description

Titles = **REV. LEVEL** and **PART DESC:** 

Maximum Length for Titles: 1 line of text same size as block titles

 $\underline{Data} =$ The part's revision level and description

Maximum Length = 3 lines of text (16 Points or

#### **Ouantity**

Block Title = QUANTITY (Q)

 $\underline{\text{Data}} = \text{The amount of parts being shipped.}$ 

Symbology = Code 128, see Page 3 for details

Data Identifier (DI) =  $\mathbf{Q}$ 

Maximum Length = 6: Max Data Chars = 5

DI Chars = 1



HARLEY DAVIDSON

1425 EDEN ROAD

YORK, PA 17402

роск: АЗ



### **Purchase Order Number**

Block Title = **PURCHASE ORDER** # (**K**)

Data = **H-D** purchase order number

Symbology = Code 128, see Page 3 for details

Data Identifier (DI) =  $\mathbf{K}$ 

Maximum Length = 16: Max Data Chars = 15 DI Chars = 1

#### Serial Number

Block Title = **SERIAL NO. (9S)** 

Data = Supplier generated serial number for PALLET.

Symbology = Code 128, see Page 3 for details

Data Identifier (DI) = 9S

Maximum Length = 10: Max Data Chars = 8; DI Chars = 2

#### **Packing List Number**

Block Title = PACKING LIST # (11K)

Data = Supplier generated packing list number, which may be the same as ASN number (if not, must be pack list number)

Symbology = Code 128, see Page 3 for details

Data Identifier (DI) = 11K

Maximum Length = 11: Max Data Chars = 8; DI Chars = 3

#### Customer Name:

Harley-Davidson Motor Company

Label Purpose/Use: MASTER LABEL: To be used on a single pallet containing identical part numbers.

NOTE: Actual size is 4" x 6". Any dimensions that are not otherwise specified on this page SHALL be in compliance with the H-D Detailed Container (B-10) Bar Code Label Specification (www.h-dsn.com, Public Menu, General Business Information, Electronic Commerce, Bar Codes) and AIAG B-10, Version 02.00, 3/00 (www.aiag.org).

Harley-Davidson Contacts:

Jaison Battle, Director of EDI – (414) 343-7584

Kelly Barbara, Corporate EDI Coordinator – (717) 852-6526

Issue Date: May 8, 2003 Release: 3 – April 2007 Specification ID Number: Master (B-10) Label

Page 2 of 9



 $\frac{\textbf{Mixed Load}}{\textbf{Data} = \textbf{Mixed Load}}$ 

to fill the label

## Supplier Compliance Mixed Load (B-10) Label (4" x 6") Specification Sheet

For additional detail, refer to AIAG B-10 Guidelines—June 2004. For Code 128 specifications, refer to Page 3 of this document.

MIXED

## **Code 128 Specifications for Container and Master Labels:**

- Industry Standard is the Automotive Industry Action Group (AIAG)
- Use Code 128 Subset C for numeric characters

Maximum Length = 2 lines of text

- Use Code 128 Subset A for alpha characters and ASCII symbols
- "X" Dimension shall be in the range of 0.33 MM (0.013 inch) to 0.43 MM (0.017 inch)
- Bar code height shall be a minimum of 13 MM (0.5 inch)
- Quiet zone (blank space at each end of bar code) shall be a minimum of 6.3 MM (0.25 inch)
- Bar code shall meet a minimum ANSI print quality grade of "C"
- Human readable data must be 0.25 inches or 20 points or 3 LPB
- Row/Block height must be 1 inch tall
- For certification purposes only, enter the maximum number of characters per block to ensure block size is large enough. Production B-10 labels (labels that are sent on inbound shipments to the plant) must accurately match the data from EDI or the purchase order. DO NOT ENTER additional characters (i.e. 0) to fill the block.

Customer Name: Harley-Davidson Motor Company	containing non-identical part numbers (multiple part numbers).			NOTE: Actual size is 4" x 6". Any dimensions that are not otherwise specified on this page SHALL be in compliance with the H-D Detailed Container (B-10) Bar Code Label Specification (www.h-dsn.com, Public Menu, General Business Information, Electronic Commerce, Bar Codes) and AIAG B-10, Version 02.00, 3/00 (www.aiag.org).		
Harley-Davidson Contacts:	<u>Issue Date:</u> <u>Release:</u>			Specification ID Number:	Page 3 of 9	
Jaison Battle, Director of EDI – (414) 343-7584		May 8, 2003	3 – April 20	07	Mixed Load (B-10) Label	1
Kelly Barbara, Corporate EDI Coordinator – (717) 852-6526			_			



# Supplier Compliance Mixed Master (B-10) Label (4" x 6") Specification Sheet

For Code 128 specifications, refer to Page 3 of this document.

HÄRLEY DAVIDSON

1425 EDEN ROAD

YORK, PA 17402

роск: АЗ

#### **Ship From**

Block Title = **FROM**:

 $\underline{Data} = \textbf{Supplier's ship from address and H-D} \\ \textbf{assigned supplier ID}$ 

Maximum Length = 4 lines of text, (10 or 8 Points or 6 or 7 LPB). Width of block no longer than 1.75 inches.

**EROM** 

ABC COMPANY

123 NUMBER LANE

ALPHABET, YZ 90785-4321

SUPPLIER# A0000

#### Ship To /Dock/Internal Delivery Location

Block Title = **TO**:

 $\underline{Data} = The H-D address receiving container.$ 

Maximum Length = Address: 4 lines of text, (12 Points or 5 LBP). DOC and DEL LOC titles and data values 12 Points. DEL LOC data can be up to 12 characters long. Width of block no longer than 2.25 inches.

MIXED\*

**MASTER** 

#### Mixed Master

 $\overline{\text{Data}} = \mathbf{Master} \ \mathbf{Label}$ 

Maximum Length = 2 lines of text (32 Points or 2 LPB)

#### Part Number

Block Title = PART NO. (P)

 $\underline{Data} = \mathbf{H} \cdot \mathbf{D}$  assigned part number

**Symbology** = **Code 128**, see Page 3 for details

 $\underline{\text{Data Identifier (DI)}} = \mathbf{P}$ 

<u>Maximum Length</u> = 19: Max Data Chars = 18 DI Chars = 1

#### Quantity

 $\underline{Block\ Title} = \mathbf{QUANTITY}\ (\mathbf{Q})$ 

 $\underline{Data} = \mathbf{The}$  amount of parts being shipped.

Symbology = Code 128, see Page 3 for details

Data Identifier (DI) =  $\mathbf{Q}$ 

Maximum Length = 6: Max Data Chars = 5
DI Chars = 1

SEMAL NO. 99999000

91654-0

PURCHASE ORDER # R000009876

DEL LOC: XL 12222222

PACKING LIST#: 123/15678

PART DESC:

RT RISER

#### Part Revision / Description

Titles = **REV. LEVEL** and **PART DESC:** 

Maximum Length for Titles: 1 line of text same size as block titles

 $\underline{Data} = \textbf{The part's revision level and description}$ 

 $\frac{Maximum Length}{3 LPB} = 3 \text{ lines of text (16 Points or } 3 LPB)$ 

## Purchase Order Number

Block Title = PURCHASE ORDER # (K)

Data = **H-D purchase order number** 

**Symbology** = **Code 128**, see **Page 3 for details** 

 $\underline{\text{Data Identifier (DI)}} = \mathbf{K}$ 

Maximum Length = 16: Max Data Chars = 15
DI Chars = 1

#### Serial Number

Block Title = **SERIAL NO. (9S)** 

Data = Supplier generated serial number for PALLET.

**Symbology** = Code 128, see Page 3 for details

Data Identifier (DI) = 9S

Maximum Length = 10: Max Data Chars = 8; DI Chars = 2

#### **Packing List Number**

Block Title = PACKING LIST # (11K)

<u>Data</u> = Supplier generated packing list number, which may be the same as ASN number (if not, must be pack list number)

**Symbology** = **Code 128**, see **Page 3 for details** 

Data Identifier (DI) = 11K

Maximum Length = 11: Max Data Chars = 8; DI Chars = 3

#### Customer Name:

Harley-Davidson Motor Company

Label Purpose/Use: MIXED MASTER: To be used on a single pallet containing multiple part numbers. Each part number/purchase order number/packing list number combination must have a Mixed Master label.

NOTE: Actual size is 4" x 6". Any dimensions that are not otherwise specified on this page SHALL be in compliance with the H-D Detailed Container (B-10) Bar Code Label Specification (www.h-dsn.com, Public Menu, General Business Information, Electronic Commerce, Bar Codes) and AIAG B-10, Version 02.00, 3/00 (www.aiag.org).

Harley-Davidson Contacts:

Jaison Battle, Director of EDI – (414) 343-7584

Kelly Barbara, Corporate EDI Coordinator – (717) 852-6526

Issue Date:
May 8, 2003

Release: 3 – April 2007

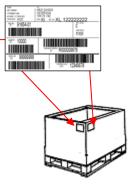
Specification ID Number: Mixed Load (B-10) Label Page 4 of 9



## Which Label to Use and Where to Place it on the Container

For additional detail, refer to AIAG B-10 Guidelines—March 2000. For Code 128 specifications, refer to Page 3 of this document.

#### Container Label

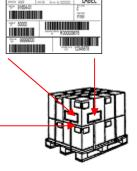


PALLET BOX – Identical Container labels shall be located on two adjacent sides.

- Full pallet (i.e. pallet box) or skid of identical parts (no individual containers used) will require a Container label for the full container, pallet or skid. A Master label will not be required. See the "Pallet Box" illustration to the right.
- The Master label will be used for identical parts on the same pallet or skid where multiple containers are used that support that pallet or skid. Individual Container labels are required on the Containers that support the Master label on the pallet or skid. See the "Box or Carton" illustration on Page 7 and the "Identical Parts in Cartons on Pallet" illustration to the right.

• All pallets or skids that have non-identical containers of parts require a Mixed Load label. Containers that support the Mixed Load label require individual Container labels. See the "Box or Carton" illustration on Page 7 and the "Non-Identical Parts in Cartons on Pallet" illustration to the right.

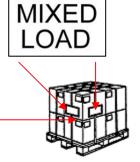
#### Master Label



# IDENTICAL PARTS IN CARTONS ON PALLET

 Each carton shall be individually labeled as described above. Two identical Master labels shall be used on adjacent sides.

#### Mixed Load Label



NON-IDENTICAL
PARTS IN CARTONS
ON PALLET – Each
carton shall be
individually labeled as
described above. Two
identical Mixed Load
labels shall be used on
adjacent sides.

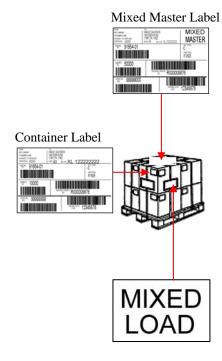
Customer Name: Harley-Davidson Motor Company			
Harley-Davidson Contacts:	Issue Date:	Release:	Page 5 of 9
Jaison Battle, Director of EDI – (414) 343-7584	May 8, 2003	3 – April 2007	Tuge 5 of 5
Kelly Barbara, Corporate EDI Coordinator – (717) 852-6526			



## Which Label to Use and Where to Place it on the Container

For additional detail, refer to AIAG B-10 Guidelines—March 2000. For Code 128 specifications, refer to Page 3 of this document.

All pallets or skids that have non-identical containers of parts require a Mixed Master label. Each part number/purchase Order number/packing list number combination must have a Mixed Master label. Containers that support the Mixed Load label require individual Container labels. Mixed Master labels are to be placed in an envelope and attached to the top of the pallet. See the "Box or Carton" illustration on Page 7 and the "Non-Identical Parts in Cartons on Pallet" illustration to the right.



NON-IDENTICAL
PARTS IN CARTONS
ON PALLET – Each
carton shall be
individually labeled as
described above. Two
identical Mixed Load
labels shall be used on
adjacent sides. All Mixed
Master labels shall be
placed in an envelope and
attached to the top of the
pallet.

Customer Name:			
Harley-Davidson Motor Company			
Harley-Davidson Contacts:	Issue Date:	Release:	Page 6 of 9
Jaison Battle, Director of EDI – (414) 343-7584	May 8, 2003	3 – April 2007	Tuge of or
Kelly Barbara, Corporate EDI Coordinator – (717) 852-6526			

## Where to Place it on the Container



For additional detail refer to AIAG B-10 Guidelines—March 2000. For Code 128 specifications, refer to Page 3 of this document.



METAL BIN OR TUB – Attach hang tag Container label to ear of tub or use a label holder.



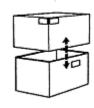
ROLL – Hang one Container tag 2.0 inches (51mm) from the end of the material.



ROPAK – Identical Container labels shall be located on each end. The end is defined as having the large fork truck entry points and is wider than the sides.



BUNDLE – Identical Container label tags shall be located at each end.



TELESCOPIC OR SETUP CONTAINER – Identical Container labels shall be located on two adjacent sides of the out box. Some applications may also require identification of the inner box.



Bag – Place on Container label at the center of the face.



DRUMS, BARRELS, OR CYLINDRICAL CONTAINERS – Identical Container labels shall be located on the top and near the center of the side.



RACK – Attach Container hang tag label to ear of rack



BALES – Identical Container labels shall be located at the upper corner of an end and the adjacent side.



BASKET, WIRE MESH CONTAINER – Identical Container labels shall be located on two adjacent sides.



BOX OR CARTON – Identical Container labels shall be locate on two adjacent sides. The upper edges of the labels shall be as high as possible up to 20 inches (510mm) from the bottom of the carton.

Customer Name:			
Harley-Davidson Motor Company			
Harley-Davidson Contacts:	Issue Date:	Release:	Page 7 of 9
Jaison Battle, Director of EDI – (414) 343-7584	May 8, 2003	3 – April 2007	l uge / or /
Kelly Barbara, Corporate EDI Coordinator – (717) 852-6526			

# MRO Supplier Compliance Container (B-10) Label (4" x 6") Specification Sheet

For additional detail refer to AIAG B-10 Guidelines–March 2000. For Code 128 specifications, refer to Page 3 of this document.

## Ship From Ship To /Dock/Internal Delivery Location Block Title = **FROM**: Block Title = **TO**: Data = Supplier's ship from address and H-D Data = The H-D address receiving container. assigned supplier ID <u>Maximum Length</u> = **Address:** 3 lines of text, (12 Points or 5 LBP). Line length no longer than 2 inches. Maximum Length = 4 lines of text, (10 or 8 Points or 6 or 7 LPB). Width of block no larger than 1.75 inches. HARLEY DAVIDSON ABC COMPANY 1425 EDEN ROAD 123 NUMBER LANE YORK, PA 17402 ALPHABET, YZ 90785-4321 SUPPLIER# A0000 These fields are not mandatory. If a single part is being shipped in a package, it is preferred that the part # **Purchase Order Number** and quantity be printed on the label. Block Title = **PURCHASE ORDER** Data = **H-D** purchase order number **Symbology** = **Code 128**, see **Page 3 for details** Maximum Length = 16: Max Data Chars = 16 **Packing List Number** Block Title = **PACKING LIST** # (11K) Data = Supplier generated packing list number, which may be the same as ASN number (if not, must be pack list

Customer rame.	
Harley-Davidson	Motor Company

Customer Name:

Label Purpose/Use: MRO LABEL: To be attached to a single container holding identical or multiple part numbers that are on the same purchase order and packing list.

NOTE: Actual size is 4" x 6". Any dimensions that are not otherwise specified on this page SHALL be in compliance with the H-D Detailed Container (B-10) Bar Code Label Specification (www.h-dsn.com, Public Menu, General Business Information, Electronic Commerce, Bar Codes) and AIAG B-10, Version 02.00, 3/00 (<u>www.aiag.org</u>).

**Symbology** = Code 128, see Page 3 for details Maximum Length = 11: Max Data Chars = 11

Harley-Davidson Contacts:	Issue Date:	Release:	Page 8 of 9
Cassandra Olson, Electronic Commerce Lead (414) 423-2222	March 10, 2009	0 – March 2009	1 480 0 01 >
Kelly Barbara, Corporate EDI Coordinator – (717) 852-6526			

## **MRO Supplier Barcode & Label Requirements**



For additional detail refer to AIAG B-10 Guidelines—March 2000. For Code 128 specifications, refer to Page 3 of this document.

- The supplier is required to put the <u>Packing List #, Harley-Davidson Purchase Order #, and Harley Davidson Part #'s (when available)</u> as BARCODES & digits on the Packing List.
- The numbers should NOT contain any added prefixes or suffixes. They must be exactly the ones provided by Harley-Davidson.
- The packing list must NOT be inside the box. The packing list must be secured well and must ALWAYS be on the TOP of the box.
- A single box should NOT have items from more than ONE Purchase Order in it.
- Harley-Davidson suppliers are required to have Barcode labels on the box. The label must contain two items:
  - 1. H-D Purchase Order #,
  - 2. Packing List #
- Recommended/ Preferred Label standards:
  - o The labels must be of size 4" x 2"
  - Horizontal Width 4" & Vertical Length 2".
  - o These are standard sized labels available easily everywhere.

Customer Name: Harley-Davidson Motor Company			
Harley-Davidson Contacts:	Issue Date:	Release:	Page 9 of 9
Cassandra Olson, Electronic Commerce Lead (414) 423-2222	March 10, 2009	0 – March 2009	
Kelly Barbara, Corporate EDI Coordinator – (717) 852-6526			