

Order Management Manual Advance Ship Notice User Guide

July 2011

Table of Contents

Manual Advanced Ship Notice (ASN) Overview	3
Opening Manual ASN	4
Starting Manual ASN	5
Create Manual ASN	6
Organization Information	7
Header	8
Carrier Details	10
Item Level	11
Add Line Item	14
Delete Line Item	15
Shipment Details and Summary	16
Draft or Send	17

Manual Advance Ship Notice (ASN) Overview

Harley-Davidson expects suppliers to send an Advance Ship Notice (ASN) for all parts shipped. The guidelines for ASN submission can be found within the Electronic Commerce Information section of H-DSN.

The Manual ASN does not require serial numbers. If the H-D site requires ASN serial numbers to match to serial numbers documented on the container label, then manual ASNs can not be used.

Notes:

A user having a parent level logon can not create a manual ASN. A parent level logon allows users to see multiple supplier IDs associated with their company. The process will allow the ASN to be created, but when it is sent, it will error-out and not be sent.

A user seeing only one supplier ID will be able to create a manual ASNs.

Opening Manual ASN

- 1. Log-on to www.h-dsn.com per standard procedure.
- 2. Mouse over the Menu button to open the first level menu.
- 3. Select Order Management to open the application.

Print de	The completion of the	and a second and a second a s	100
Harley-L	Davidson. upplier	Vetwork	
	MENU		
Contact Us	General Business Information		
	Supplier Profile Manager		
Links	Supplier Performance	y Aavidson Supplier Network	
Log-Out	Order Management (Supplier)	www.son Supplier Network	
	Administration		
	Harley-Davidson News	lementation September 15th	
	What's New Page Tutorials & User Guides		
	Registration	UPS Flex Global View to improve visibility and	
	Planning Schedules	DE shipments must include Standardized Carrier	
	& success of the program.	ers. Supplier compliance is critical to the benefits	
		of Hurricane Katrina o review a letter regarding the impact of Hurricane tions and <u>click here</u> for a copy of the worksheet for	
	Attention International	Suppliers	
	Packaging Materials Regulation	l Shipments into the USA must comply with the Wood on. For the press release <u>click here</u> . For the guidelines ntact bill.taylor@harley-davidson.com	
		lpdated September 14 2005	Verision Secure Site

A manual ASN should only be created when a Firm Order does not exist in Order Management.

To begin, click the <u>Manual</u> <u>ASN</u> link.

^{larley-Davidson} Supplier Network HARLEY-DAVIDSON Links Search Contact Us Log-out Thursday, May 15, 2008 | RETURN TO HOME ORDER MANAGEMENT **Order Dashboard OE Supplier D0000** Plan Visibility Firm Order Visibility Unacknowledged Firm Order Line Items (EDI 850 + 862): 15 All Open Ship Schedules (EDI 862) Detail Advance Ship Notice Visibility Fatal Advance Ship Notices (EDI 856): 2 Unshipped (Draft) Advance Ship Notices (EDI 856): 1 Advance Ship Notices (EDI 856) Shipped Today Detail Advance Ship Notices (EDI 856) with Error status Detail Collaboration Visibility Purchase Order Collaboration Review / Approval: 0 Admin User Plan Visibility (create new) Firm Order Visibility (create new) Advance Ship Notice Visibility (create new) Collaboration Visibility (create new)

Starting a Manual ASN

Create Manual ASN

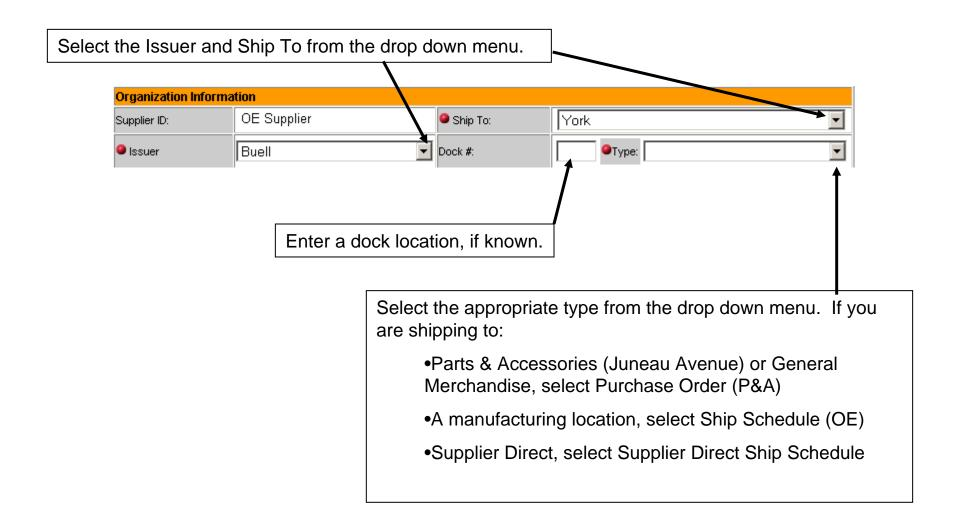
The ASN contains 6 sections:

- Organization Information
- Header
- Carrier Details
- Item Level
- Shipment Details
- Summary

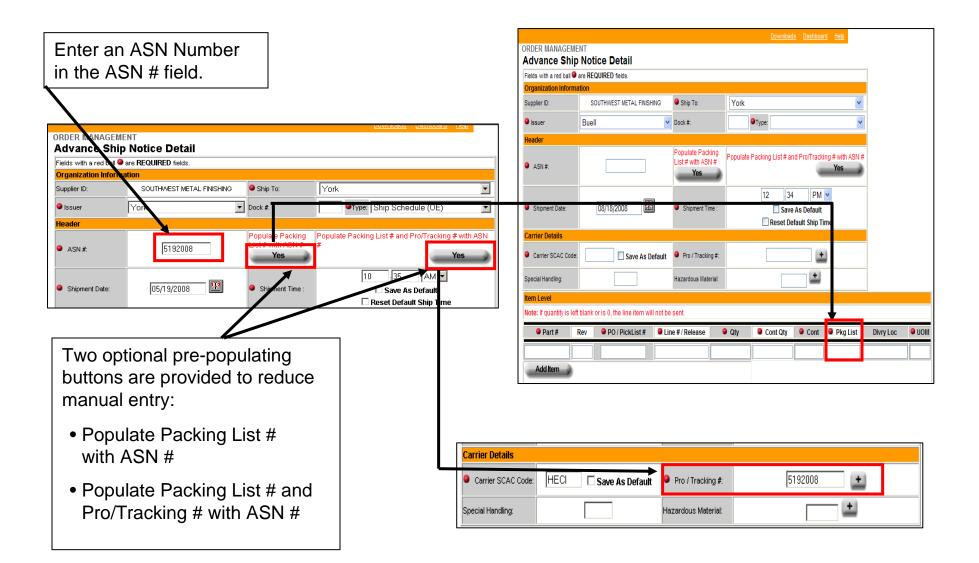
Note: Fields marked with a red ball are REQUIRED.

ORDER MANAGEM	ENT		Download	<u>is Dashboard Help</u>	
	Notice Detail				
Fields with a red ball	are REQUIRED fields.				
Organization Inform	ation				
Supplier ID:	SOUTHWEST METAL FINISHING	G 🔍 Ship To:	York	~	
Issuer	Buell	Dock #:	●Туре:	*	
Header					
ASN #:		Populate Packing List # with ASN # Yes	Populate Packing List # a	nd Pro/Tracking # with ASN # Yes	
Shipment Date:	08/18/2008	Shipment Time :		PM 💙 As Default efault Ship Time	
Carrier Details					
Carrier SCAC Code	Save As Defa	ault 🔍 Pro / Tracking #:		.	
Special Handling:		Hazardous Material:			
Item Level					a
Note: If quantity is lef	ft blank or is 0, the line item will n	ot be sent.			
Part #	Rev O / PickList #	🔍 Line # / Release 👘 🤇	Qty Cont Qty	Cont Pkg List	Divry Loc 🛛 🔍 UON
Add Item					
Shipment Details					
Gross Weight :				Freight Cost:	
Packaging:		±	Save As Default	Total:	
Summary					
Total Line Items:	1 T	otal Units Shipped:	0	Total Containers:	0
		Draft 🤇 Se	nd Cancel		

Create Manual ASN – Organization Information



Create Manual ASN – Header



The Shipment Date will default to the current date.

This date may be changed by manually entering a new date or by selecting a date from the pop up calendar.

The Shipment Time will default to the current time unless a default was previously set.

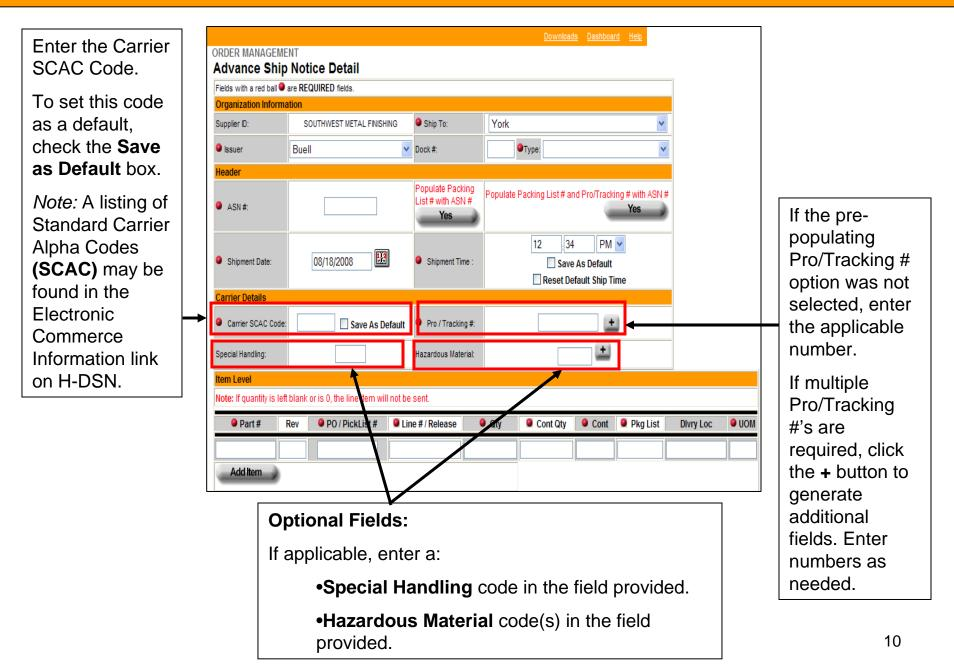
This time may be changed by manually entering a new time.

To set this default, enter the chosen time and check the **Save As Default** box.

To remove a default, check the **Reset Default Ship Time** box.

Fields with a red ball	are REQUIRED fields.					
Organization Inform	nation					
Supplier 18:	SOUTHWEST METAL FINISHING	Ship To:	York	*		
lssuer	Buell	V Dock #:	•Туре:	*		
Header						
ASN #:		Populate Packing List # with ASN # Yes	Populate Packing List # and	Pro/Tracking # with ASN # Yes	ŀ	
Shipment Date:	08/18/2008	Shipment Time :		PM 🔽 Is Default Iult Ship Time		
Carrier Details	Wh Hen Test West Thus Fri Sat Sun 18 1 2 3 4 19 5 6 7 0 2 0 1 20 12 10 14 15 16 17 10					
Carrier SCAC Cod	21 19 20 21 22 23 24 25 22 26 27 28 29 30 31	ult 🔍 Pro / Tracking #:		+		
Special Handling:		Hazardous Material:		±	-	
Item Level					-	
Note: If quantity is I	eft blank or is 0, the line item will no	ot be sent.				
Part #	Rev • PO / PickList #	Line # / Release	Qty 🧧 Cont Qty	🖲 Cont 🔎 Pkg List	Divry Loc	0 U0

Create Manual ASN – Carrier Details



Create Manual ASN – Item Level

Item Level Note: If quantity is	left blank	or is 0, the line item wi	ll not be sent.						
Part #	Rev	PO / PickList #	Line # / Release	🤒 Qty	Cont Qty	Cont	Pkg List	Divry Loc	•
Add Item	•								
L.					1				
Dort #	ntor t	ha U D nart ni	mbor						
•Part #: E	inter ti	he H-D part nu	imper.						
	or the	rovicion loval	for the part be	ing chipp	ad				
TREV. LIN			for the part be	ing snippe	.				
	liet #	: If the Type fi	eld Ship Schedule	(OE)	located in	the Ora	anization (section)	
equals:				(scoliony	
- ·	200	order (P&A) or	Ship Schedule	(OF) en	ter the nar	t's nurc	hase orde	r number	
		· · · ·	dule, enter the	· · ·	•	t o puro		i ilumber.	
				pickiist ne					
•line #/F	وحام	e # · If the Tv	be field equals:						
		• •	Supplier Direct		adula ant	or tha r	hart's nurc	haso orde	r l
item nu					euule, em		Jan S purc		71 I
		ulo (OE) optor	the part's ship	schodulc	rologeo II) If the	oro no rolo		
•		er NONE in ca	the part's ship			J. II UIE		ase id	
provide	u, ent								

Create Manual ASN – Item Level, Continued

						y field con leleted fro					em
Item Level											
Note: If quantity is le	ft blank or is 0	, the line item wil	I not be sent.								
Part #	Rev 🛛 🔍 P	0 / PickList #	Line # / Release	ie 🤇	Qty	Cont Qty	Cont	🍳 Pkg Li	ist	Divry Loc	9 UC
Add Item			1			1					
separate lin	ill need t e by usir g data in nd Cont containe	o be docuing the Add all the fiel fields will r	mented on a Item button ds. The Qty reflect the		conta •(sl •(ea	r quantity ainers. Qty: Enternipped in f Cont Qty: ach full co	r the qua ull conta Enter th ntainer.	antity o ainers. he qua	f part	ts being	in
		or is 0, the line item	will not be sent.								
• P 71211-0	art# Rev	PO / PickList # KB00000159	Line # / Release 98765432	Qty 125	25		Pkg List	Divry Loc Y892647	9 UOM		
71211-0		KB00000159	98765432	125	15			Y892647	EA		
Add	Item	J J]			L					

Create Manual ASN – Item Level Continued

Part #	Rev	PO / PickList #	Line # / Release	Qty	Cont Qty	Cont	Pkg List	Divry Loc	9 U
Add Item	ð							Î	
Add Item	8							[
Add Item	8								
Add Item	•								
Add Item	•Pkc	List : If not a	lready populat	ted enter	the part's r	packing	list numb	er	
Add Item	•Pkg	J List: If not a	Iready populat	ted, enter	the part's p	backing	list numb	er.	
Add Item			Iready populat			Ū		er.	

Create Manual ASN – Add Line Item

To add a	Inother	line item, pres	ss the Add Iter	n button.					
Item Level									
		or is 0, the line item wi	de de la constanción das	0 Otr	Cont Oto	Cant.	O Dire List	Diversities	
Part #	Rev	PO / PickList # KB00000159	Line # / Release 98765432	Qty	Cont Qty	Cont	Pkg List	Divry Loc	

		ne item will dis nber or press t					button P	Enter the opulate Packing st # with ASN # Yes	
Item Level									
Note: If quantity is	s left blank	or is 0, the line item wil	l not be sent.						
Note: If quantity is Part #	s left blank Rev	or is 0, the line item wil PO / PickList #	I not be sent.	Qty	Cont Qty	Cont	Pkg List	Divry Loc	9
				• Qty 125	Cont Qty	• Cont	Pkg List 5192008	Divry Loc XY892647	
Part #	Rev	PO / PickList #	Line # / Release						e (

Create Manual ASN – Delete Line Item

To delete a line item from an ASN:

- 1. Enter Zero (or blank) in the Qty field.
- 2. Press the Tab key.

Note: The line will not disappear until after the ASN has been sent.

Part #	Rev	PO / PickList #	Line # / Release	Qty	Cont Qty	Cont	Pkg List	Divry Loc	O UOM
71871-04	A	KB00000999	98765432	125	25	5	5192008	XY892647	EA
71871-04	A	KB00000999	98765432	15	15	1	5192008	XY892647	EA
57686-06	D	KJ00000872	12345678	0	500	1	5192008	PX480187	EA
Add Item	2			1					

Create Manual ASN – Shipment Details and Summary

Shipment Details

- Gross Weight: Enter the Gross Weight for the entire shipment.
- Freight Cost: Enter the Freight cost (Optional Field) *Note:* If used, the cost must be entered as a 2 decimal place number (Example: 20.00)
- **Packaging:** Select the Packaging type from the drop down menu. *Notes:*
 - For multiple packaging types, click the + button. Additional selections can be chosen.
 - To set a single packaging type as the default, click the **Save as Default** box.
- Total: Enter the Total number of Packaging types.

Shipment Details					
Gross Weight :				Freight Cost:	
Packaging:	~	(±)	Save As Default	Total:	

<u>Summary</u>

Total Line Items, Total Units Shipped, and Total Containers are displayed.

Summary						
Total Line Items:	1	Total Units Shipped		1275	Total Containers:	23
		Draft	Send	Cancel		
					_	

Create Manual ASN – Draft or Send

When all entries are complete, the ASN can be saved as a Draft or Sent.					
Shipment Details					
Gross Weight :		500		Freight Cost:	
Packaging:	Pallet 🔽	<u>+</u>	🗆 Save As Default	Total Pallets:	1
Summary					
Total Line Items:	1	Total Units Shipped:		1275 Total Containers	s: 23
		Draft	Send	Cancel	

For additional information about a draft ASN or sending an ASN, refer to the Order Management Advanced Ship Notice User Guide.

For additional assistance please contact your Harley-Davidson Purchasing Representative.

For Technical Assistance, contact the Network Support Center at 866-490-HDSN (4376)